

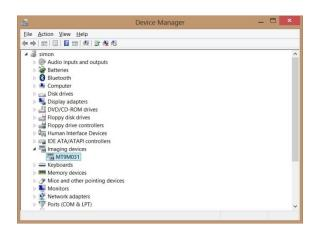
LI-USB30-M021XB SETUP GUIDE

Install Driver

- 1) Connect the USB 3.0 cable to camera.
- 2) Plug the USB into USB 3.0 port on PC.
- 3) PC will search and install driver automatically.



4) After install the driver, camera device can be found in Device Manager.



PC Software

- USB3.0 Camera Tool
- 1) Download CameraUSB30.zip from link: https://www.dropbox.com/sh/ypy5zjdxhowb7bq/gwlh4ANxdr
- 2) Uncompress the package.
- 3) Connect the camera to PC.
- 4) Open "CameraTool.exe".

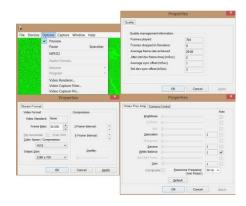
Note: We also have SDK for Camera Tool software, and it can be downloaded from link below. https://www.dropbox.com/sh/49cpwx0s70fuich/2e0 mFTJY

- AMcap
- 1) Download AMcap from link below.

http://noeld.com/programs.asp?cat=video

- 2) Install AMcap.
- 3) Run AMcap after connecting the camera to PC.







1130 Cadillac Ct., Milpitas, CA 95035,USA Phone: +1-408-263-0988 Fax: +1-408-217-1960

Email:sales@leopardimaging.com Website: www.leopardimaging.com www.leopard-security.com

- GraphEdit
- 1) Download GraphEdit from link below.

http://www.videohelp.com/tools/GraphEdit

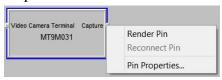
- 2) Uncompress the package.
- 3) Open GraphEdit after connecting the camera to PC. And click"Insert a filter".



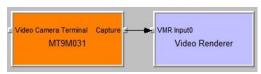
4) Select the camera device and click "inset filter".



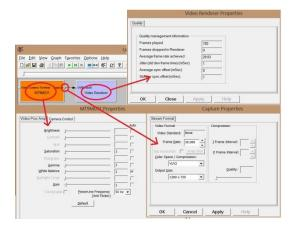
5) Right click "Capture", then click "Pin Properties" to choose a resolution.



6) Right click "Capture", then click "Render Pin"

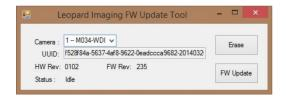


7) Click "Play the graph". Video window will pop up.



Firmware Update

- 1) Re-connect the USB camera.
- Open "LP_USB3_FirmwareUpdateTo ol.exe" which is in the "CameraUSB30_ x_x.zip" package.



- 3) Click "FW Update" and select the .lif file
- 4) Once the Firmware update is completed, the status will be updated as "Program Succeeded". Please re-plug the camera before viewing the streaming.

Note: If the driver installation is not successful, and the "FW Update" button is not available any more, please check whether there's a "WestBridge" under device manager. The driver of "WestBridge" can be downloaded from the link below and updated manually. After the driver is installed correctly, please repeat the firmware update procedure.

https://www.dropbox.com/s/2tq036z766ct60f/WestBridge driver.zip

To update the driver manually:

- a. Right click on "WestBridge" and select Update Driver Software.
- b. Choose browse my computer for driver software.
- c. Click Browse, locate the driver at the downloaded and unzipped folder.

(C:\temp\driver\bin\ for example)

d. Click next and complete the installation process.



Leopard Imaging Inc.

Email:sales@leopardimaging.com
Website: www.leopardimaging.com
www.leopard-security.com